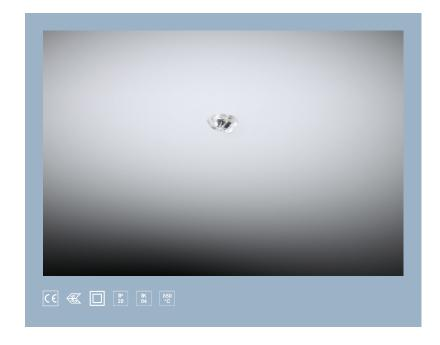
# K9R013/3N-A-D800A16



### **Product information**

#### C0:C90 C0:D800 C90:A16

#### recessed luminaire • round

application : Office, Healthcare, Education, Horeca,

Retail, Leisure

housing: polycarbonate

light source : high power LED • 5000 K

optics: lens

Lumen output in emergency mode: 210 lm

function: escape route lighting

monitoring: ESM - wired

photobiological safety: EN 62471: RISK GROUP 1

**UNLIMITED** 

ASNZ2293.1:2018 tested and compliant ETAP Testing #ETAP2022K9OER

#### **Mechanical properties**

dimensions: 30 mm x 32 mm

cut-out size: 24 mm x 32 mm

colour: RAL9003-signalwhite

IP: IP20

IK: IK04

ambient temperature: from 5°C to 35°C •

#### **Electrical properties**

power: 0.9 W

voltage: 220-230V

frequency: 50-60Hz AC

#### **Battery**

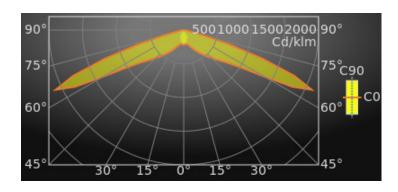
Battery: 4 x NiMh 1,2V 2,2Ah

autonomy: \*90 minutes



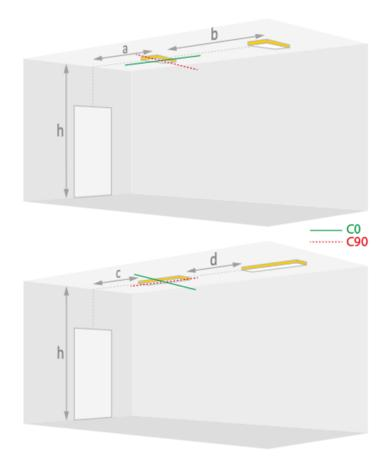
#### Luminance

luminous flux: 210 lm





#### Distance tables: ceiling mounted



ER Ceiling for 1.0 Lux and 210 lm

H (m)	a	b	c	d
2.6	7.6	16.7	1.7	3.8
2.8	8.0	17.7	1.8	4.0
3.0	8.4	18.6	1.9	4.2
3.5	9.3	20.8	2.0	4.7
4.0	10.1	22.9	2.1	5.1
4.5	10.9	24.7	1.9	5.6
5.0	11.5	26.5	1.6	5.6
6.0	8.3	29.8	1.3	5.6
7.0	0.4	21.6	0.3	4.8
8.0		19.9		4.0



#### **Available accessories**

K9RH85X1 Adaptation plate for K5 renovation (RAL9003)

K9RH85X2 Adaptation plate for K5 renovation (RAL9006)

K9RH5 Test button set



## **Dimensional drawing**

